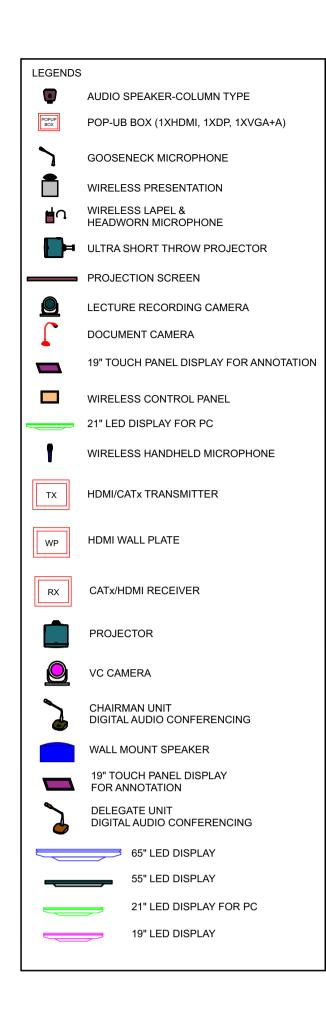
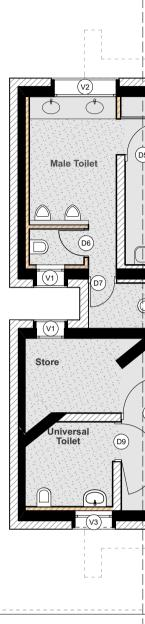
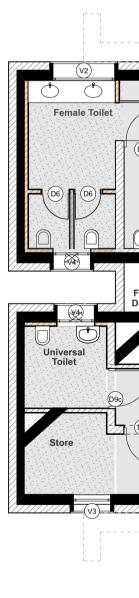


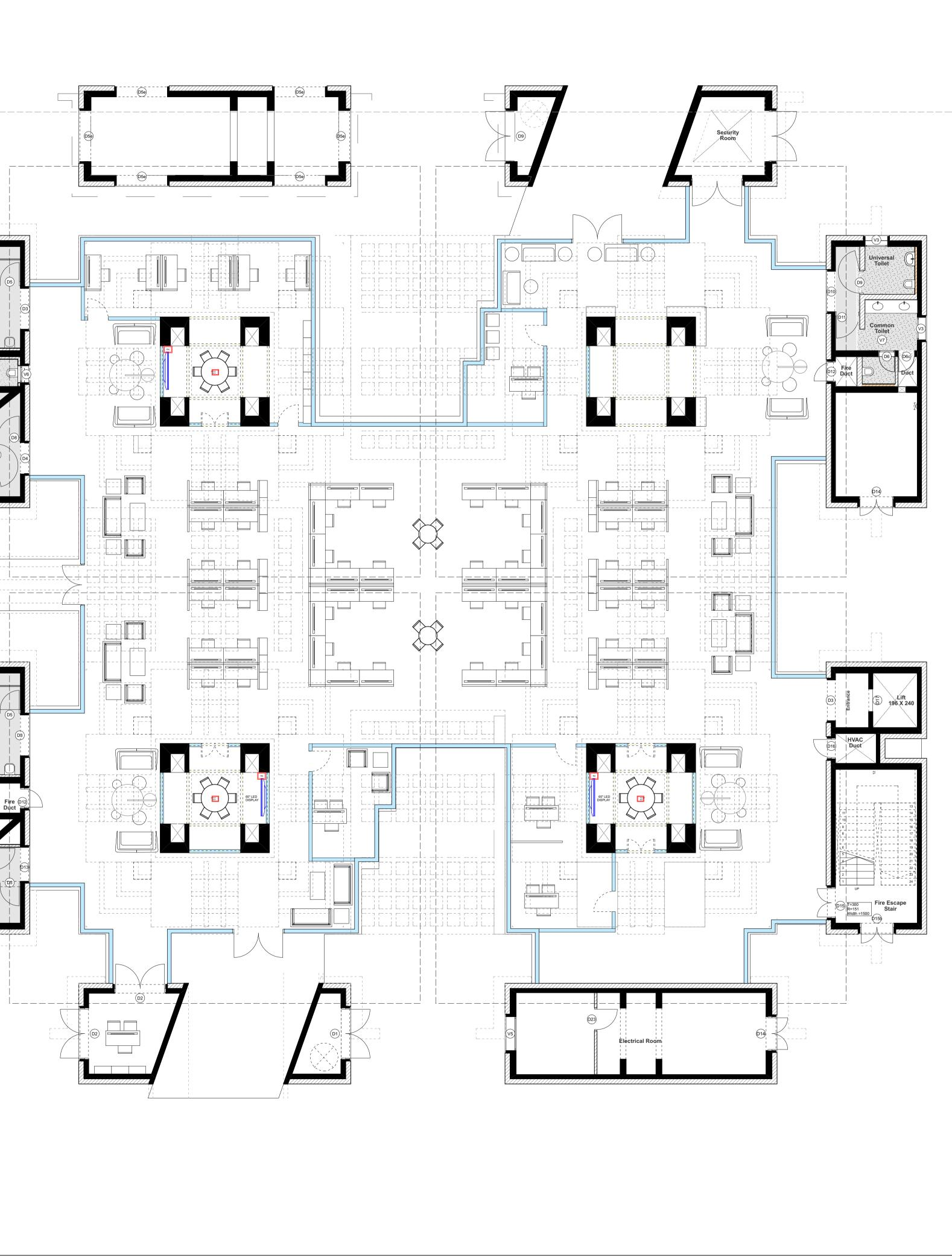
	Rovided by " Be immidiate	THE CONTRAC	CTOR AND ANY	'E-LAWS SHOULI DESCRIPENCIES E OF ARCHITECT
	WIDTH	WORK.	SILL LVL	LINTEL LVL
NO.	In mm	In mm	from FFL	from FFL
D1	2250	2230		2230
D2	2250	2230	-	2230
D2a	1350	2294		2230
D3	1800	2230		2230
D3a	1800	2294	-	2294
D3b	1800	2450		2450
D4	1350	2230	-	2230
D4a	1350	2294		2294
D5	950	2230	-	2230
D5a	895	2294		2294
D5b	950	2294		2294
D50 D6 D6a	750	2294 2230 2294	-	2294 2230 2294
D6b	600	2294	194	2294
D6c	600	2230	130	2230
D7	740	2230	-	2230
D7a	740	2294		2294
D8	1050	2230	-	2230
D8a	950	2294		2294
D9	1050	2230		2230
D9a D9c	1050	2294 2230	-	2294 2230
D9d	1050	2294	-	2294
D10	1785	2230		2230
D10a	1785	2294	-	2294
D11	1090	2230		2230
D11a	920	2294	-	2294
D12	900	2230		2230
D12a	900	2294		2294
D12a D13 D13a	1500 1500	2294 2230 2294	-	2294 2230 2294
D14	1500	3300	-	3300
D14a	1350	2294		2294
D15	1350	2230	-	2230
D15a	1350	2294		2294
D15b	1500	2230	-	2230
D16	900	2230		2230
D16a	900	2294	-	2294
D16b	900	2294		2294
D17	1000	2100	-	2100
D18	2250	2294	-	2294
D19	2250	2294	-	2294
D19 D20 D21	900 1350	2294 2144 2144	- 150 150	2294 2294 2294
D22	1000	2216	150	2357
D23	1000	2600		2600
WINDOW		HEIGHT		LINTEL LVL
NO.	In mm	In mm	from FFL	from FFL
V1	750	600	2230	2830
V1a	750	570	2294	2864
V2	1650	600	2230	2830
V2a	1650	570	2294	2864
V3	1000	600	2230	2830
V3a	1000	570	2294	2864
V3a V4 V4a	1000 1000 1000	600 570	2294 2230 2294	2864 2830 2864
V5	1500	600	2700	3300
V6	750	600	2230	2830
V6a	750	570	2294	2864
V7	750	500	2330	2830
V7a	750	470	2394	2864
W1	1000	1207	1087	2294
W2	2250	1207	1087	2294
W2 W3 W4	1500 1000	1207 1207 1258	1087 1087 1036	2294 2294 2294
			STRUCT	ION
No.	Date.		STRUCT Remar	
evisions No. istribution ey Plan	Date. of Prints	KE	Remar	ks.
evisions No. istribution ey Plan onsulta VR SHA VR SHA Servic DLE ME	Date. of Prints	KE Consultar consultar consultar consultar	Remar	ks.
evisions No. istribution Gey Plan Consulta Struct VR SHA Servic DLE ME DLE ME DLE ME Consulta No. Consulta DLE ME Consulta Consult	Date. of Prints of Prints I I I I I I I I I I I I I I I I I I I	KE Consultar consultar consultar consultar consultar	Remar	ks.
evisions No. istribution cey Plan consulta Struct VR SHA Servic DLE ME Servic DLE ME Achmm roject Naland	Date. of Prints of Prints I I I I I I I I I I I I I I I I I I	onsultar aulting Er hsultar consulta	Remar	iates
evisions No. istribution (ey Plan Consulta O Struct VR SHA DLE ME DLE ME DLE ME DLE ME	Date. of Prints of Prints I a Univ a Univ a Univ AH Cons Cape Cor and Pa Infra Co a Univ MIC SI Cash Piyas Ch	onsultancy AC/ onsultancy aulting Er hsultancy athways nsultancy athways nsultancy athways nsultancy athways nsultancy	Remar	ASTER PLA USTER PLA



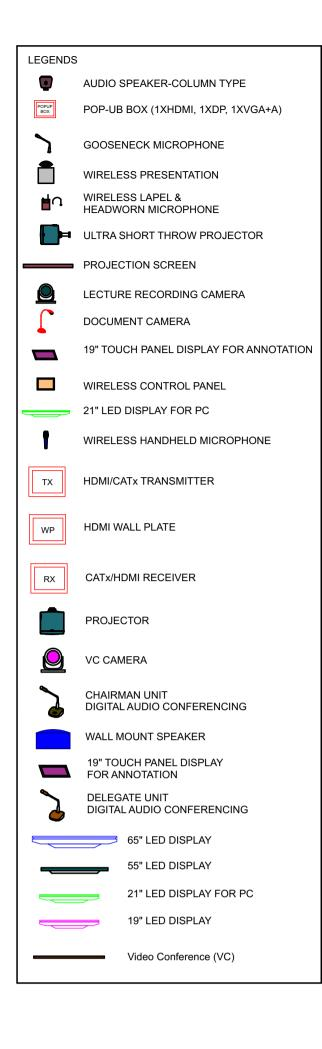
Drawing and design are the property of Vastu Shilpa Consultants and are not to be copied or used without their permission.

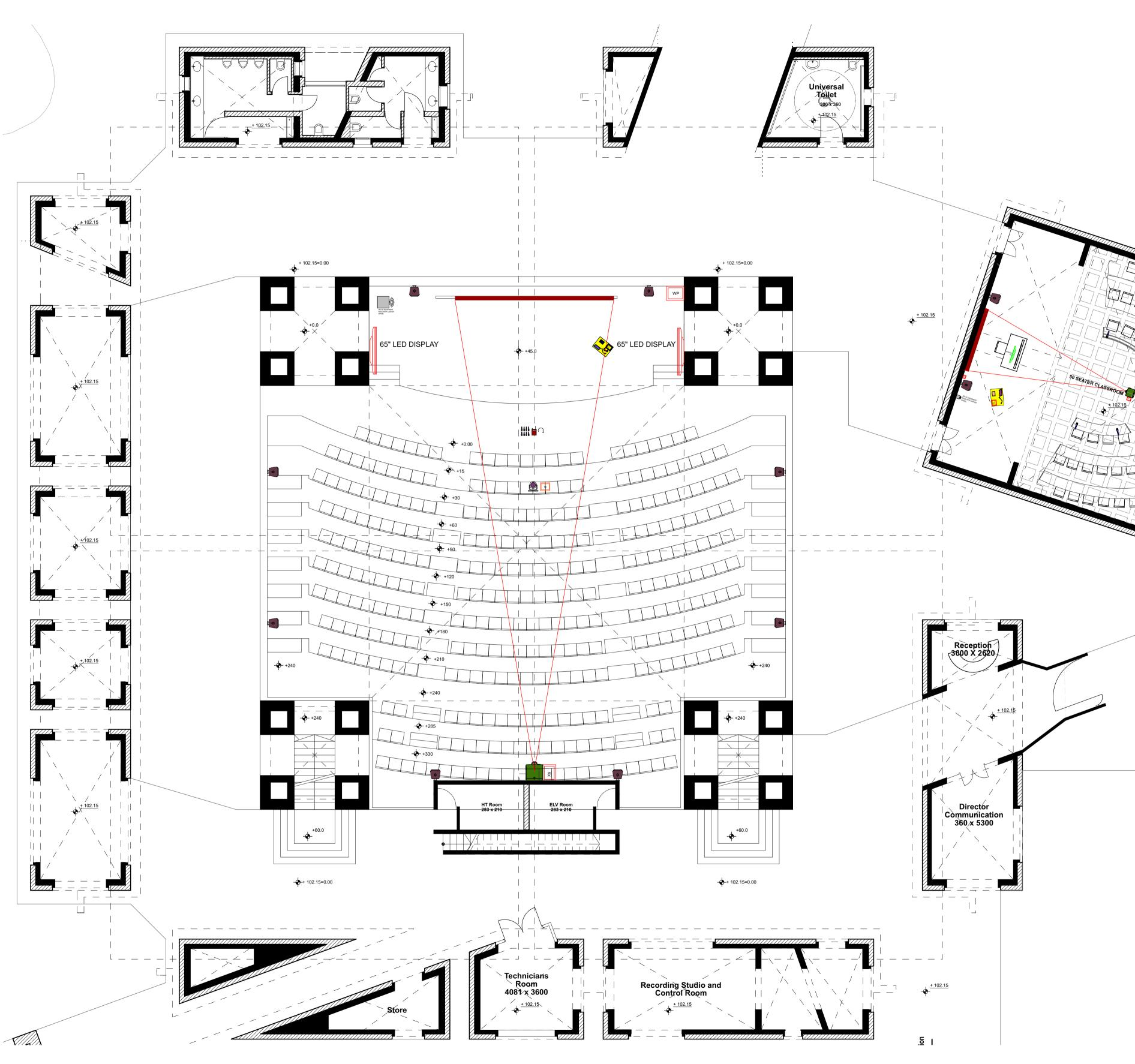




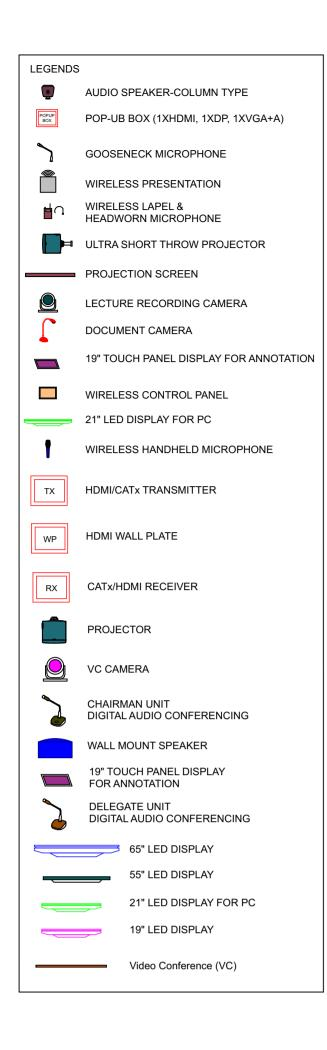


DOOR NO.	ICEMENT OF			
	WIDTH	HEIGHT	SILL LVL	LINTEL LV
	In mm	In mm	from FFL	from FFL
D1	2250	2230	-	2230
D2	2250	2230		2230
D2a	1350	2294	-	2230
D3	1800	2230		2230
D3a D3b D4	1800 1800 1350	2294 2450 2230	- -	2294 2450 2230
D4 D4a D5	1350 1350 950	2294 2230	-	2294 2230
D5a	895	2294	-	2294
D5b	950	2294		2294
D6	750	2230	-	2230
D6a	750	2294		2294
D6b D6c D7	600 600 740	2294 2230 2230	194 130	2294 2230 2230
D7a D7a D8	740 740 1050	2230 2294 2230	-	2230 2294 2230
D8a	950	2294	-	2294
D9	1050	2230		2230
D9a	1050	2294	-	2294
D9c	1050	2230		2230
D9d	1050	2294	-	2294
D10	1785	2230		2230
D10a	1785	2294	-	2294
D11	1090	2230		2230
D11a	920	2294		2294
D112 D12	920 900 900	2294 2230 2294	-	2294 2230 2294
D13	1500	2230	-	2230
D13a	1500	2294		2294
D14	1500	3300	-	3300
D14a	1350	2294		2294
D15	1350	2230	-	2230
D15a	1350	2294		2294
D15b	1500	2230	-	2230
D16	900	2230		2230
D16a	900	2294	-	2294
D16b	900	2294	-	2294
D17	1000	2100	-	2100
D17 D18 D19	2250 2250	2294 2294	-	2294 2294
D20	900	2144	150	2294
D21	1350	2144	150	2294
D22	1000	2216	150	2357
D23	1000	2600	-	2600
WINDOW		HEIGHT		LINTEL LV
NO.	In mm	In mm	from FFL	from FFL
V1	750	600	2230	2830
V1a	750	570	2294	2864
V2		600	2230	2830
V2a	1650	570	2294	2864
V3	1000	600	2230	2830
V3a	1000	570	2294	2864
V3a	1000	570	2294	2864
V4	1000	600	2230	2830
V4a	1000	570	2294	2864
V5	1500	600	2700	3300
V6	750	600	2230	2830
V6a	750	570	2294	2864
V7	750	500	2330	2830
V7a	750	470	2394	2864
W1	1000	1207	1087	2294
W2	2250	1207	1087	2294
W2	2250	1207	1087	2294
W3	1500	1207	1087	2294
W4	1000	1258	1036	2294
W5	750	1258	1036	2294
No. stribution ey Plan	Date. of Prints		Remar	ks. N
				ASTER PLA
			ants	
Struct VR SHA	es Coi		ngineers	iates
Struct VR SHA Servic DLE ME Lands Earthsc	e s Cor EP/ Pank cape C ape Cor	nsultar kaj Dharl Consul nsultancy	ngineers nts kar Assoc tants v Pvt Ltd	
Servic DLE ME Lands Earthsc Road a	es Cor EP/ Pank cape C ape Cor and Pa	nsultar kaj Dharl Consul nsultancy	ngineers nts kar Assoc tants v Pvt Ltd s Consi	
Struct VR SHA DLE ME Lands Earthsc Road a Arhmm	es Cor EP/ Pank cape C ape Cor and Pa Infra Co	nsultar kaj Dharl Consul nsultancy nsultant	ngineers nts kar Assoc tants PVt Ltd s Consu s LLP	
Struct VR SHA DLE ME Lands Earthsc Road a Arhmm oject Naland	es Cor EP/ Pank cape Cor ape Cor and Pa Infra Co a Univ	nsultar kaj Dharl Consul sultancy nsultant versity	ngineers nts kar Assoc tants Pvt Ltd s Consu s LLP , Rajgir BLOCK	ultants , Bihar





	 NOTES 1. ALL DIMENSIONS SHALL BE CHECKED AND CO-RELATED WITH THE STRUCTURAL DRAWINGS AND ANY AMBIGUITY SHALL BE IMMEDIATELY BROUGHT TO THE NOTICE OF THE ARCHITECT BEFORE COMMENCEMENT OF THE WORK. 2. ALL DIMENSIONS ARE IN CENTIMETERS UNLESS AND OTHERWISE SPECIFIED 3. ALL LEVELS ARE FINISHED LEVELS. 4. ALL MARGINS, CLEARENCES ETC. REQUIRED AS PER BYE- LAWS SHOULD BE CHECKED AND PROVIDED BY THE CONTRACTOR AND ANY DESCRIPENCIES FOUND SHOULD BE IMMIDIATELY BROUGHT TO THE NOTICE OF ARCHITECT BEFORE COMMENCEMENT OF WORK.
	NQJER Cowsider ##R2417 SuceLas #AB Level NO. IN mm IN mm From FFL From FFL From FFL DOQR WIDTH IN mm From FFL From FFL From FFL DOQR WIDTH IN mm From FFL From FFL From FFL D16 5236 - 22305 1 D277 20266 2233 - 22301 2 D416 5206 2233 - 22301 2 D417 765200 2301 - 22301 2 D577 7400 62027730 - 24000 3 D577 7400 6223730 - 36200 1 D90 24200 3620 1 - 36200 2 D90 24200 36200 - 22370 2 - D90 24276 36233 - 223630 2 - D90 24276
	GOOD FOR CONSTRUCTION No. Date. Remarks. Revisions Revisions 11.10.18 R3 Site On Request of NU 28.02.18 R2 Site On Request of NU 23.01.18 R1 Site Superseded 24.11.17 R0 Site Date Date Prints Issued to Remark Distribution of Prints N N
• * 102.15 Building Se	Key Plan
	ACADEMIC CLUSTER PLAN Consultants O Structural Consultants VR SHAH Consulting Engineers
	 Services Consultants DLE MEP/ Pankaj Dhakar Associates Landscape Consultants
	Arhmm Infra Consultants LLP Project Nalanda University, Rajgir, Bihar
	Title ACADEMIC SPINE -F Ground Floor
	Dealt : Yash Drawing No. Checked : Piyas Choudhuri NUC(1)-ACAD(F)- 8.2.1 Scale : As Shown Serial No. Date : 18/02/21 ### VĀSTU SHILPĀ CONSULTANTS
	VASIO SHILPA CONSOLIANTS Architects I Planners I Urban Designers 'Sangath', Thaltej Road, Ahmedabad - 380054 Phone: 079 - 27454537 Fax: 079 - 27452006 www.sangath.org e-mail: vsc@sangath.org

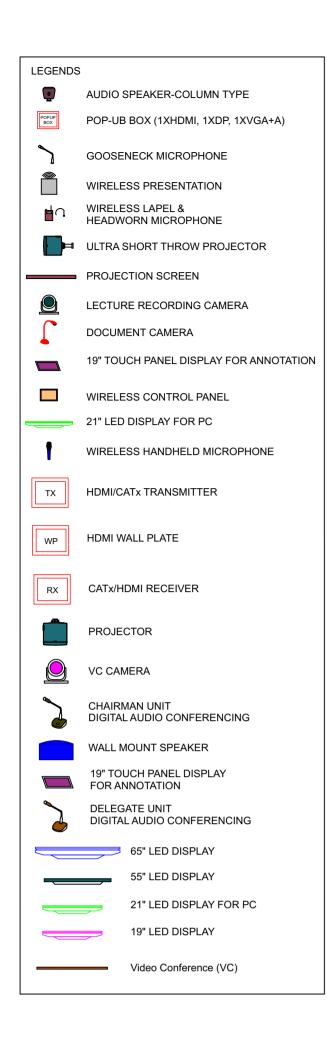


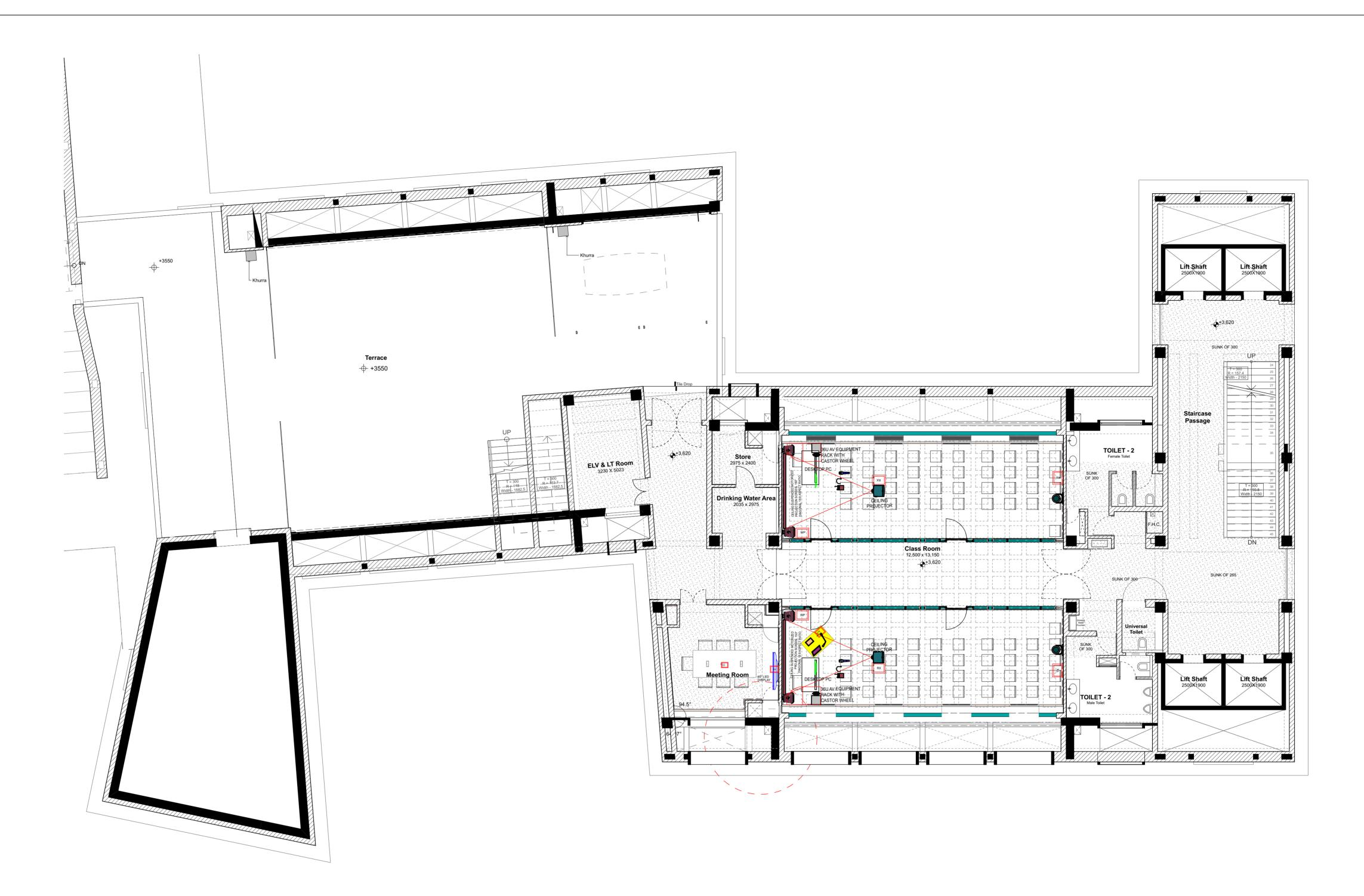


01 KEYPLAN A28.1 SCALE - 1:100

1. ALL DIMENSIONS SHALL BE CHECKED AND CO-RELATED WITH THE STRUCTURAL DRAWINGS AND ANY AMBIGUITY SHALL BE IMMEDIATELY BROUGHT TO THE NOTICE OF THE ARCHITECT BEFORE COMMENCEMENT OF THE WORK. 2. ALL DIMENSIONS ARE IN MILLIMETERS UNLESS AND OTHERWISE SPECIFIED 3. ALL LEVELS ARE FINISHED LEVELS. Consider IvI +102.17 as ±0 Door Window Schedule DOOR NO. WIDTH HEIGHT SILL LVL LINTEL LVL from FFL 1553
 WINDOW NO.
 WIDTH In mm
 HEIGHT In mm
 SILL LVL from FFL
 LINTEL LVL from FFL
 V1 1880 550 2100 V2 900 550 2100 Legend Wall Up To 2100 LVL GOOD FOR CONSTRUCTION No. Date. Issued to Remarks. Revisions Distribution of Prints Key Plan () Consultants Structural Consultants VR SHAH Consulting Engineers Services Consultants DLE MEP, Pankaj Dhakar Associates Candscape Consultants Earthscape Consultancy Pvt Ltd O Roads and Pathways Consultants Arhmm Infra Consultants LLP Project NALANDA UNIVERSITY, RAJGIR Title ACADEMIC BUILDING BLOCK - E GROUND FLOOR PLAN Drawing No. Dealt : Yash NUC(1)-AC-AD-EC- 8.2.1 Checked : Piyas Scale : As Shown Serial No. ### Date : 18/02/21 VĀSTU SHILPĀ CONSULTANTS Architects I Planners I Urban Designers 'Sangath', Thaltej Road, Ahmedabad - 380054 Phone: 079 - 27454537 Fax: 079 - 27452006 www.sangath.org e-mail: vsc@sangath.org

NOTES

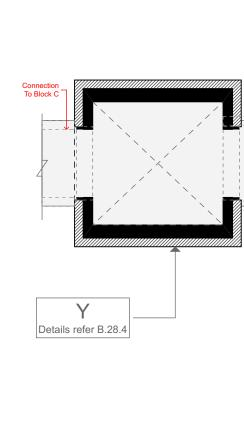


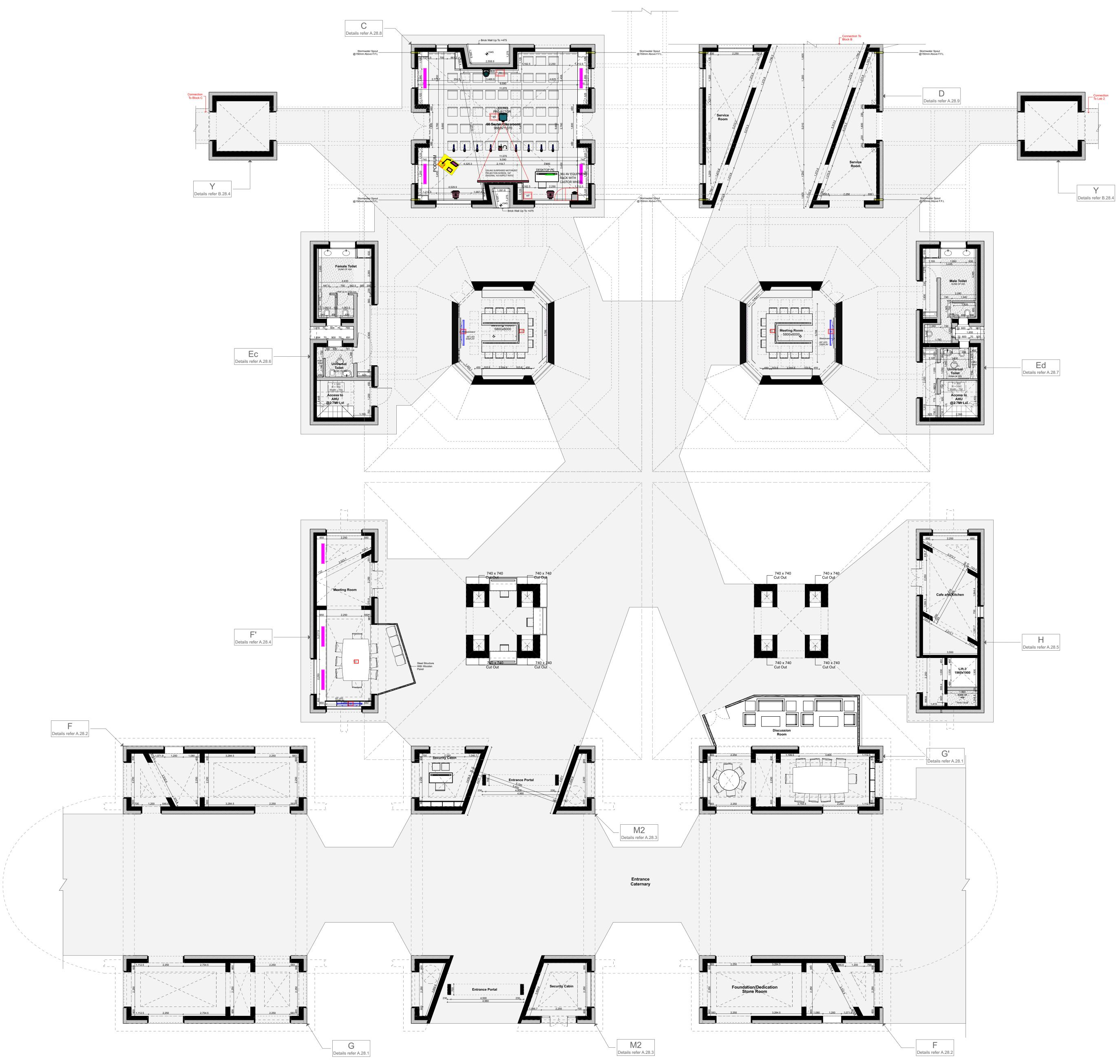


1. ALL DIMENSIONS SHALL BE CHECKED AND CO-RELATED WITH THE STRUCTURAL DRAWINGS AND ANY AMBIGUITY SHALL BE IMMEDIATELY BROUGHT TO THE NOTICE OF THE ARCHITECT BEFORE COMMENCEMENT OF THE WORK. 2. ALL DIMENSIONS ARE IN MILLIMETERS UNLESS AND OTHERWISE SPECIFIED 3. ALL LEVELS ARE FINISHED LEVELS. Consider IvI +102.17 as ±0 Door Window Schedule DOOR NO. WIDTH HEIGHT SILL LVL LINTEL LVL from FFL WINDOW NO. WIDTH In mm HEIGHT In mm SILL LVL from FFL LINTEL LVL from FFL W13 W14 W15 V1 1880 550 2100 V2 900 550 2100 2650 Legend Wall Up To 2100 LVL GOOD FOR CONSTRUCTION No. Date. Issued to Remarks. Revisions Distribution of Prints Key Plan () Consultants Structural Consultants VR SHAH Consulting Engineers **Services Consultants** DLE MEP, Pankaj Dhakar Associates Candscape Consultants Earthscape Consultancy Pvt Ltd Roads and Pathways Consultants Arhmm Infra Consultants LLP Project NALANDA UNIVERSITY, RAJGIR Title ACADEMIC BUILDING BLOCK - E FIRST FLOOR PLAN Drawing No. Dealt : Yash NUC(1)-AC-AD-EC- 8.2.2 Checked : Piyas Scale : As Shown Serial No. ### Date : 18/02/21 VĀSTU SHILPĀ CONSULTANTS Architects I Planners I Urban Designers

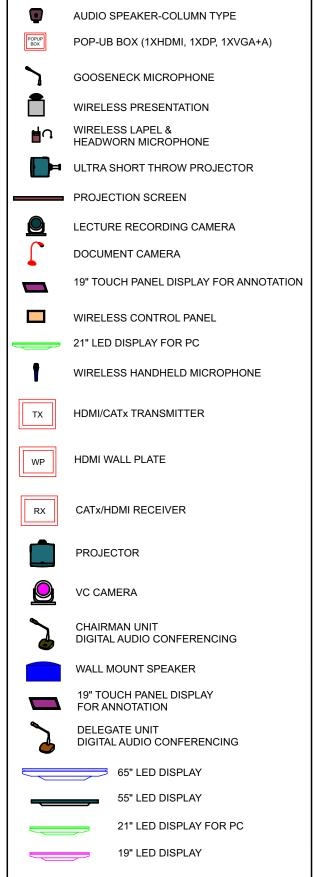
NOTES

'Sangath', Thaltej Road, Ahmedabad - 380054 Phone: 079 - 27454537 Fax: 079 - 27452006 www.sangath.org e-mail: vsc@sangath.org

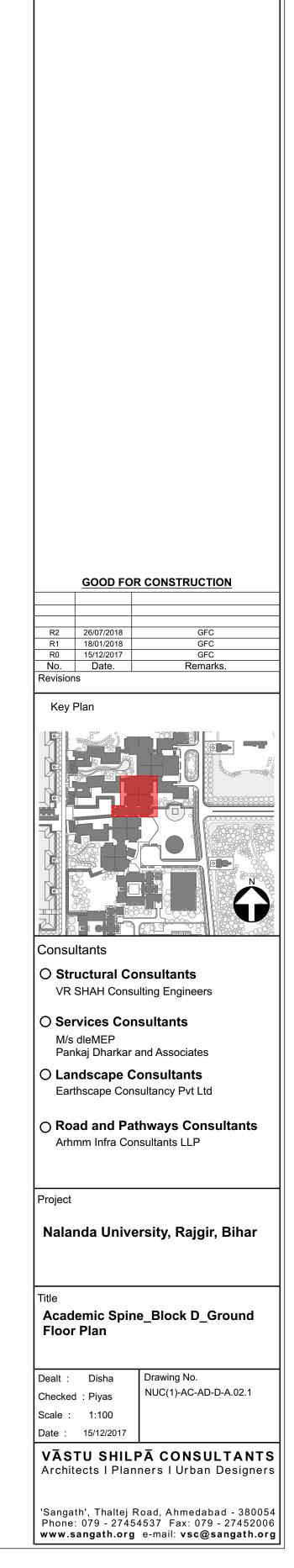




Drawing and design are the property of Vastu Shilpa Consultants and are not to be copied or used without their permission



LEGENDS



NOTES

1. ALL DIMENSIONS SHALL BE CHECKED AND CO-RELATED WITH THE STRUCTURAL DRAWINGS AND ANY AMBIGUITY SHALL BE IMMEDIATELY BROUGHT TO THE NOTICE OF THE ARCHITECT BEFORE COMMENCEMENT OF THE WORK.

2. ALL DIMENSIONS ARE IN MILLIMETERS UNLESS AND OTHERWISE SPECIFIED

3. ALL MARGINS, CLEARENCES ETC. REQUIRED AS PER BYE-LAWS SHOULD BE CHECKED AND PROVIDED BY THE CONTRACTOR AND ANY DESCRIPENCIES FOUND SHOULD BE IMMIDIATELY BROUGHT TO THE NOTICE OF ARCHITECT BEFORE COMMENCEMENT OF WORK.

Consider IvI +102.17 as +0.00

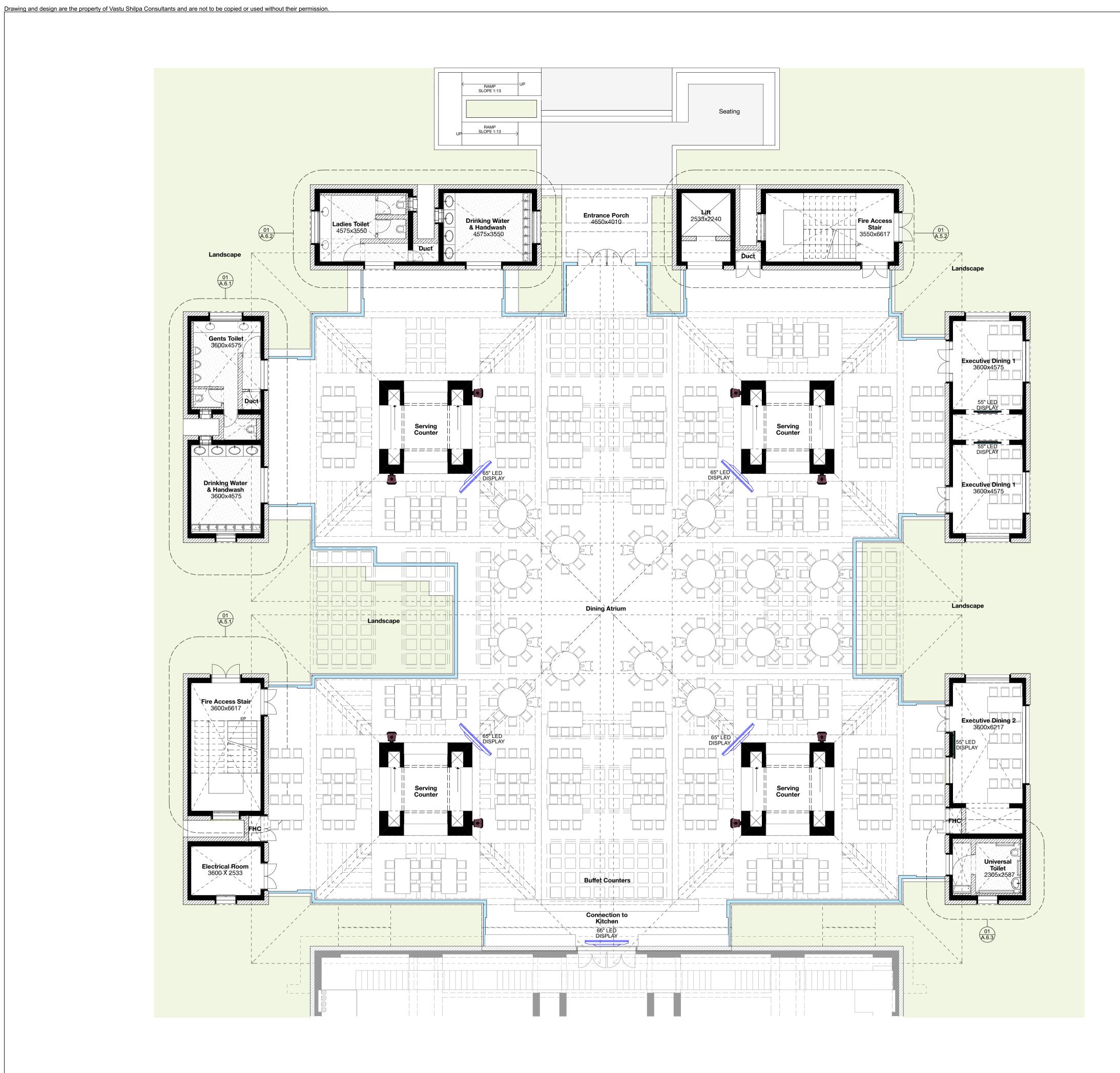
RX CATx/HDMI RECEIVER

HDMI WALL PLATE

TX HDMI/CATx TRANSMITTER

WIRELESS HANDHELD MICROPHONE

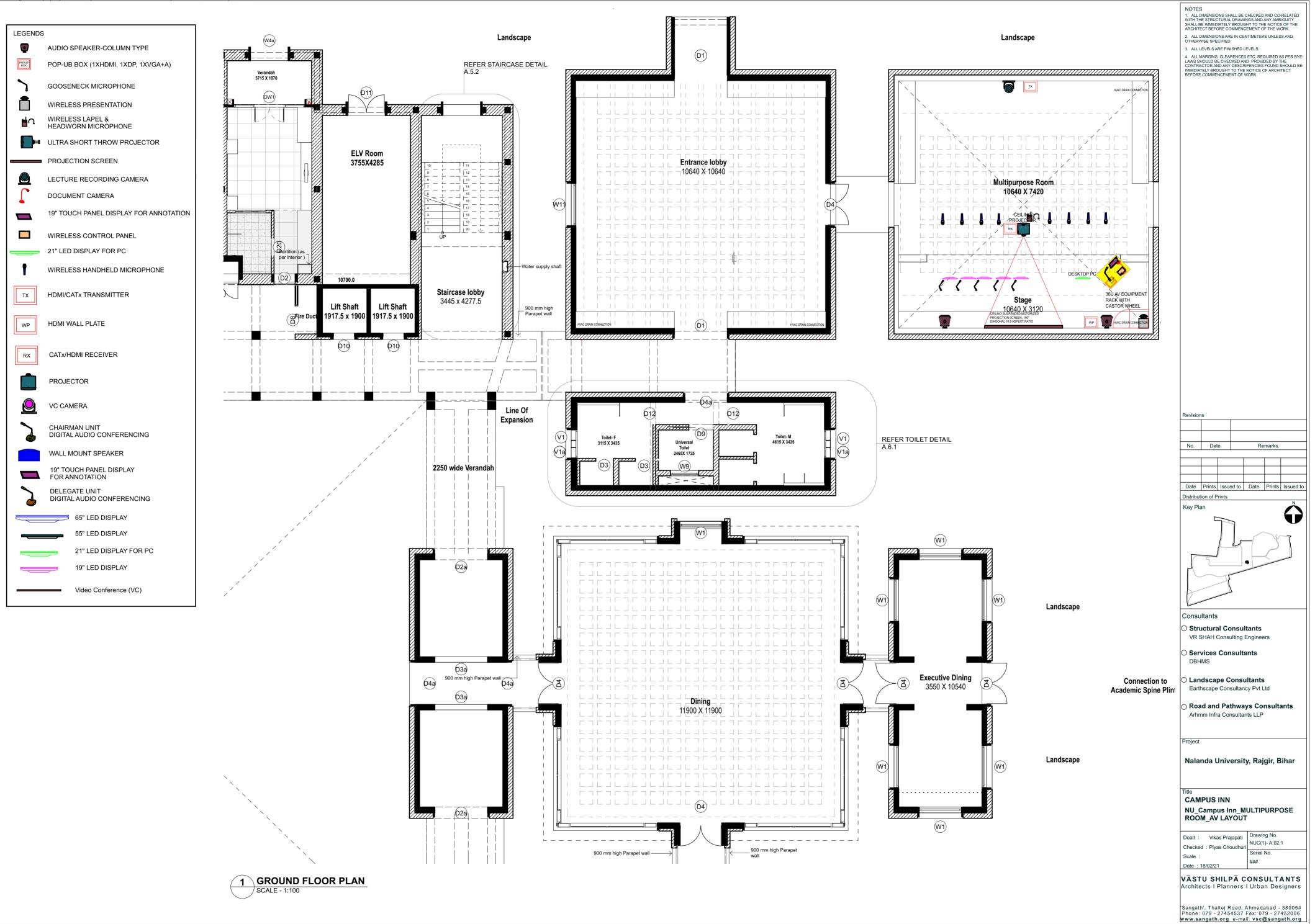
21" LED DISPLAY FOR PC



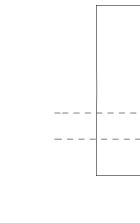


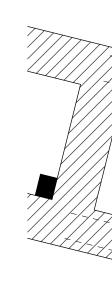
		NOTES 1. ALL DIMENSIONS SHALL BE CHECKED AND CO-RELATED WITH THE STRUCTURAL DRAWINGS AND ANY AMBIGUITY SHALL BE IMMEDIATELY BROUGHT TO THE NOTICE OF THE ARCHITECT BEFORE COMMENCEMENT OF THE WORK. 2. ALL DIMENSIONS ARE IN MILLIMETERES UNLESS AND OTHERWISE SPECIFIED 3. ALL LEVELS ARE FINISHED LEVELS. 4. ALL MARGINS, CLEARENCES ETC. REQUIRED AS PER BYE- LAWS SHOULD BE CHECKED AND PROVIDED BY THE CONTRACTOR AND ANY DESCRIPENCIES FOUND SHOULD BE IMMIDIATELY BROUGHT TO THE NOTICE OF ARCHITECT BEFORE COMMENCEMENT OF WORK.
AKER-COLUMN TYPE		
DX (1XHDMI, 1XDP, 1XVGA+A)		
CK MICROPHONE		
PRESENTATION		
LAPEL & N MICROPHONE		
ORT THROW PROJECTOR		
DN SCREEN		
T CAMERA		
PANEL DISPLAY FOR ANNOTATION		
CONTROL PANEL		
SPLAY FOR PC		
HANDHELD MICROPHONE		
Tx TRANSMITTER		
LL PLATE		
MI RECEIVER		
		GOOD FOR CONSTRUCTION
SPEAKER-COLUMN TYPE		No. Date. Remarks.
ENECK MICROPHONE		
ESS HANDHELD MICROPHONE		Revisions
ESS LAPEL MICROPHONE		
		DatePrintsIssued toDatePrintsIssued toDistribution of Prints
ECTOR		Key Plan
SHORT THROW PROJECTOR		
ECORDING CAMERA		
65" LED DISPLAY 55" LED DISPLAY		Consultants
CHAIRMAN UNIT		O Structural Consultants Vinod Shah Consulting Engineers Pvt. Ltd
DIGITAL AUDIO CONFERENCING		○ Services Consultants
	1	dleMEP Pankaj Dharkar Associates
DOCUMENT CAMERA		C Landscape Consultants Earthscape Consultancy Pvt Ltd
VALL MOUNT SPEAKER		○ Road and Pathways Consultants
		Arhmm Infra Consultants LLP
		Project
		NALANDA UNIVERSITY
9" TOUCH PANEL DISPLAY OR ANNOTATION		Rajgir, Bihar
VIRELESS CONTROL PANEL		Title
PROJECTION SCREEN		Title Dining Hall
1" LED DISPLAY FOR PC		Ground Floor Plan_AV Layout
		Dealt : Vikas Drawing No.
9" LED DISPLAY		Checked : Piyas NUC(1)-DIN- A.02.1 Scale : 1:100 Data : 15/02/21
IGITAL AUDIO CONFERENCING]	Date : 15/02/21
		Architects I Planners I Urban Designers
		'Sangath', Thaltej Road, Ahmedabad - 380054 Phone: 079 - 27454537 Fax: 079 - 27452006

www.sangath.org e-mail: vsc@sangath.org



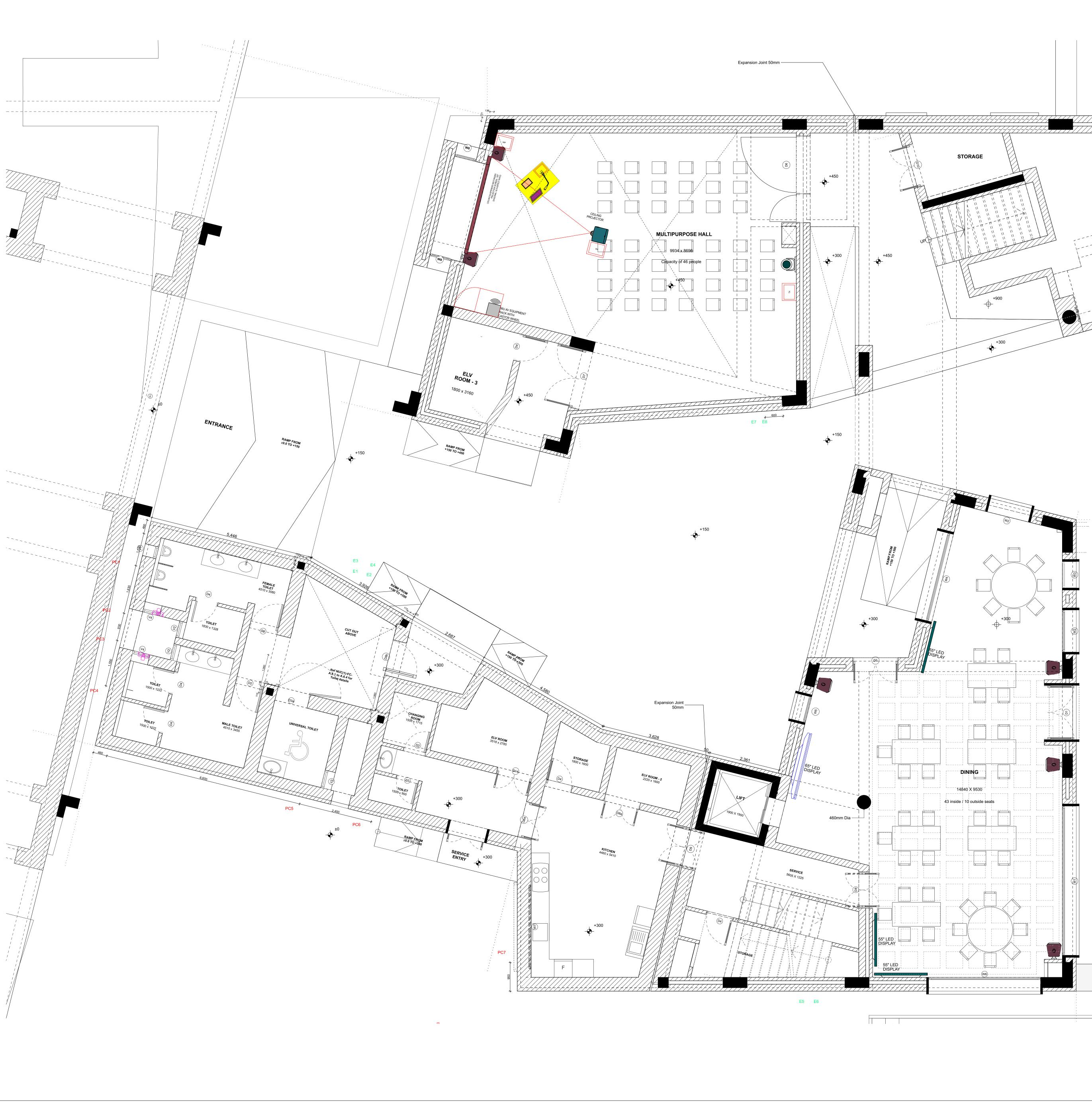
LEGENDS AUDIO SPEAKER-COLUMN TYPE POP-UB BOX (1XHDMI, 1XDP, 1XVGA+A) GOOSENECK MICROPHONE R WIRELESS PRESENTATION WIRELESS LAPEL & HEADWORN MICROPHONE ULTRA SHORT THROW PROJECTOR PROJECTION SCREEN LECTURE RECORDING CAMERA DOCUMENT CAMERA 19" TOUCH PANEL DISPLAY FOR ANNOTATION WIRELESS CONTROL PANEL 21" LED DISPLAY FOR PC WIRELESS HANDHELD MICROPHONE TX HDMI/CATx TRANSMITTER WP HDMI WALL PLATE RX CATx/HDMI RECEIVER PROJECTOR VC CAMERA CHAIRMAN UNIT DIGITAL AUDIO CONFERENCING WALL MOUNT SPEAKER 19" TOUCH PANEL DISPLAY FOR ANNOTATION DELEGATE UNIT DIGITAL AUDIO CONFERENCING 65" LED DISPLAY 55" LED DISPLAY 21" LED DISPLAY FOR PC 19" LED DISPLAY Video Conference (VC)

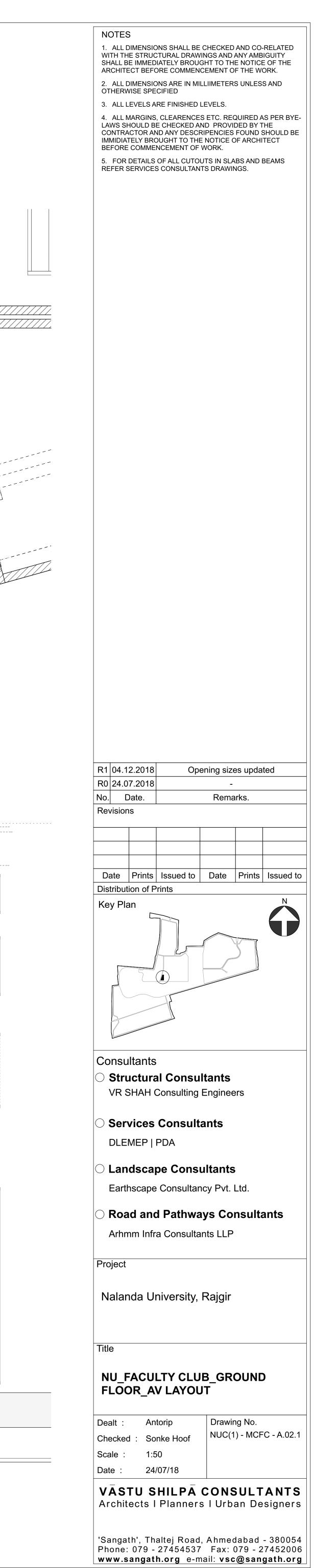


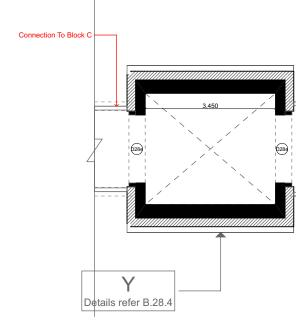


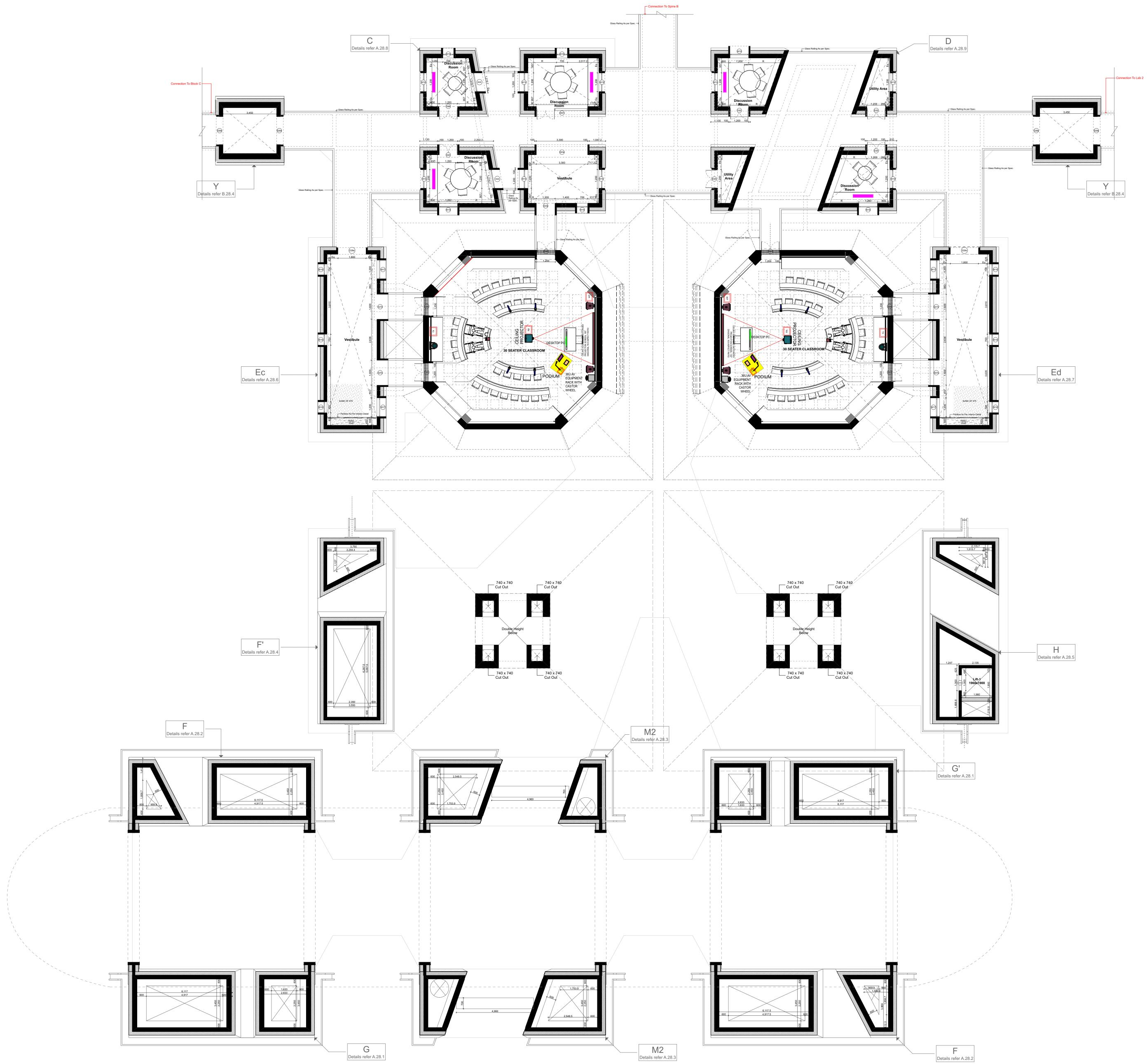


Drawing and design are the property of Vastu Shilpa Consultants and are not to be copied or used without their permission.

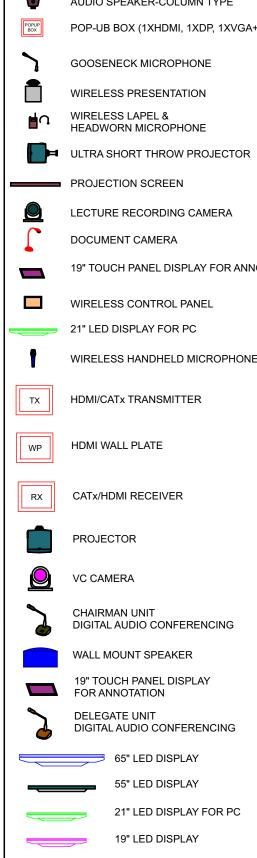


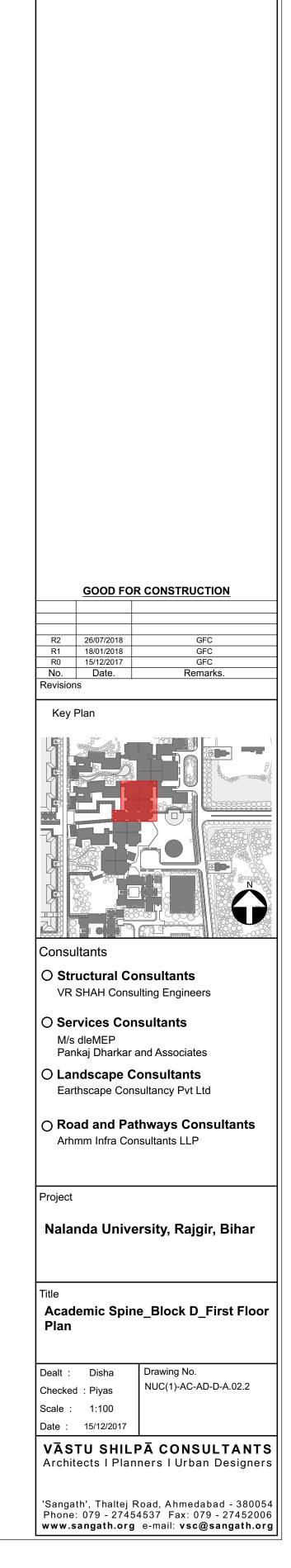






Drawing and design are the property of Vastu Shilpa Consultants and are not to be copied or used without their permission





DELEGATE UNIT DIGITAL AUDIO CONFERENCING 65" LED DISPLAY

19" TOUCH PANEL DISPLAY FOR ANNOTATION

CHAIRMAN UNIT DIGITAL AUDIO CONFERENCING WALL MOUNT SPEAKER

VC CAMERA

PROJECTOR

RX CATx/HDMI RECEIVER

HDMI WALL PLATE

TX HDMI/CATx TRANSMITTER

21" LED DISPLAY FOR PC WIRELESS HANDHELD MICROPHONE

WIRELESS CONTROL PANEL

19" TOUCH PANEL DISPLAY FOR ANNOTATION

DOCUMENT CAMERA

PROJECTION SCREEN LECTURE RECORDING CAMERA

ULTRA SHORT THROW PROJECTOR

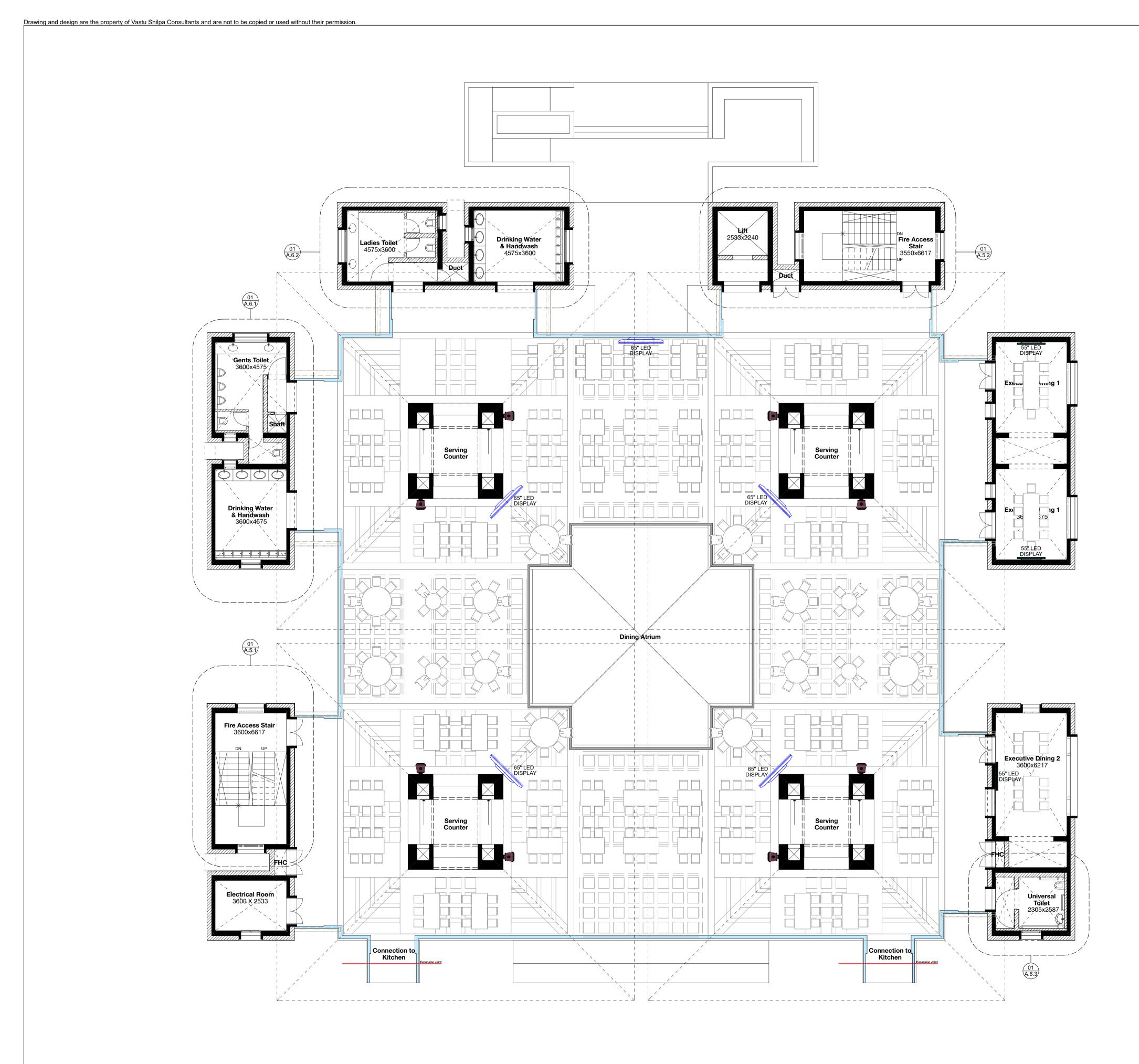
WIRELESS PRESENTATION WIRELESS LAPEL & HEADWORN MICROPHONE

POP-UB BOX (1XHDMI, 1XDP, 1XVGA+A) GOOSENECK MICROPHONE

LEGENDS AUDIO SPEAKER-COLUMN TYPE 1. ALL DIMENSIONS SHALL BE CHECKED AND CO-RELATED WITH THE STRUCTURAL DRAWINGS AND ANY AMBIGUITY SHALL BE IMMEDIATELY BROUGHT TO THE NOTICE OF THE ARCHITECT BEFORE COMMENCEMENT OF THE WORK. 2. ALL DIMENSIONS ARE IN MILLIMETERS UNLESS AND OTHERWISE SPECIFIED 3. ALL MARGINS, CLEARENCES ETC. REQUIRED AS PER BYE-LAWS SHOULD BE CHECKED AND PROVIDED BY THE CONTRACTOR AND ANY DESCRIPENCIES FOUND SHOULD BE IMMIDIATELY BROUGHT TO THE NOTICE OF ARCHITECT BEFORE COMMENCEMENT OF WORK.

Consider IvI +102.17 as +0.00

NOTES



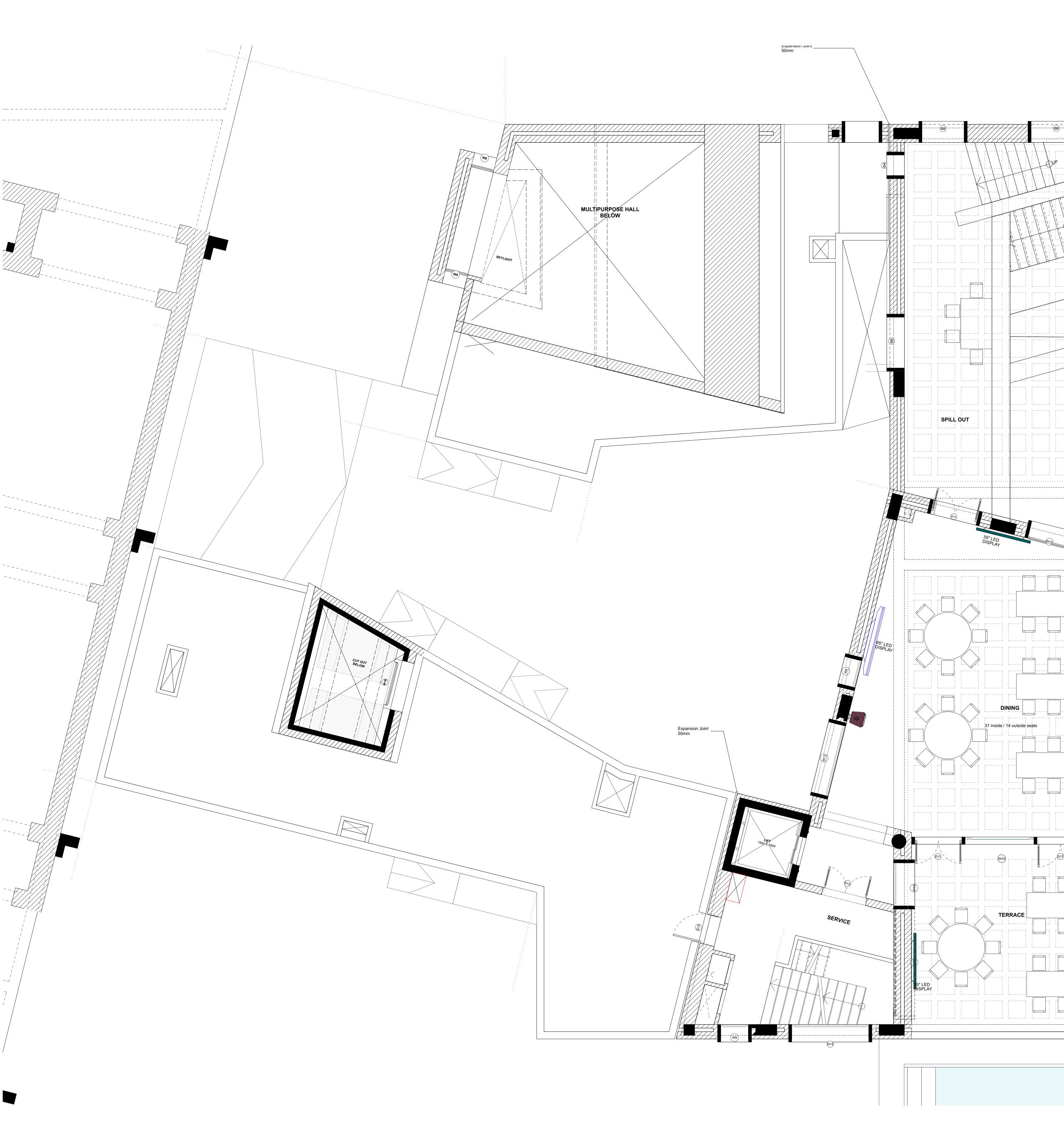


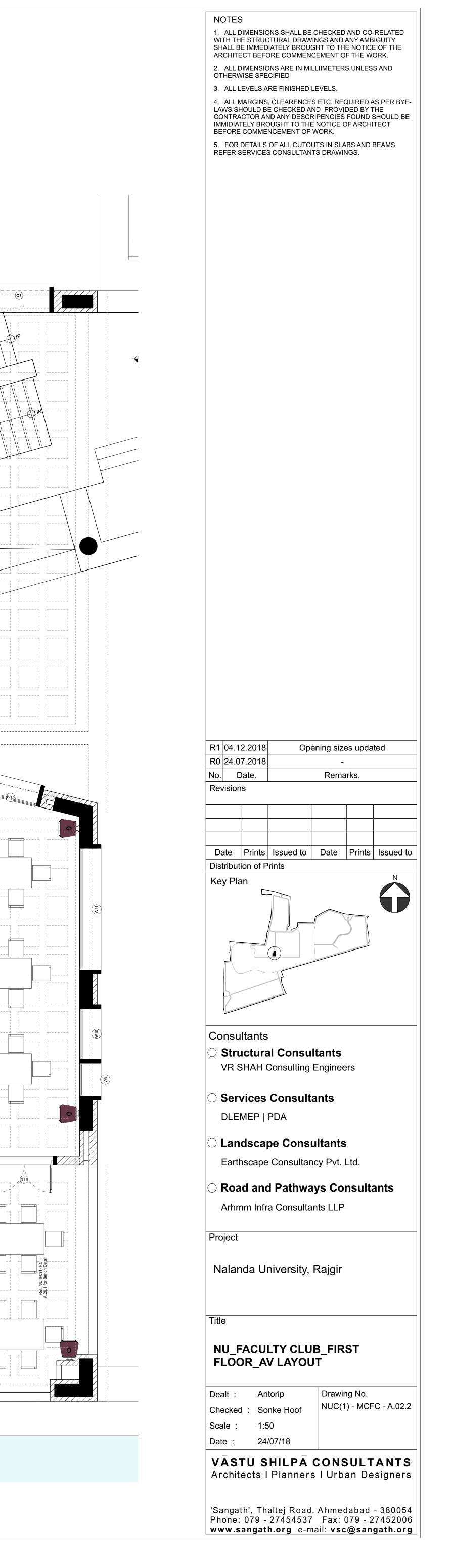
02 FIRST FLOOR PLAN @ 5.43M LVL A2.1 SCALE - 1:100

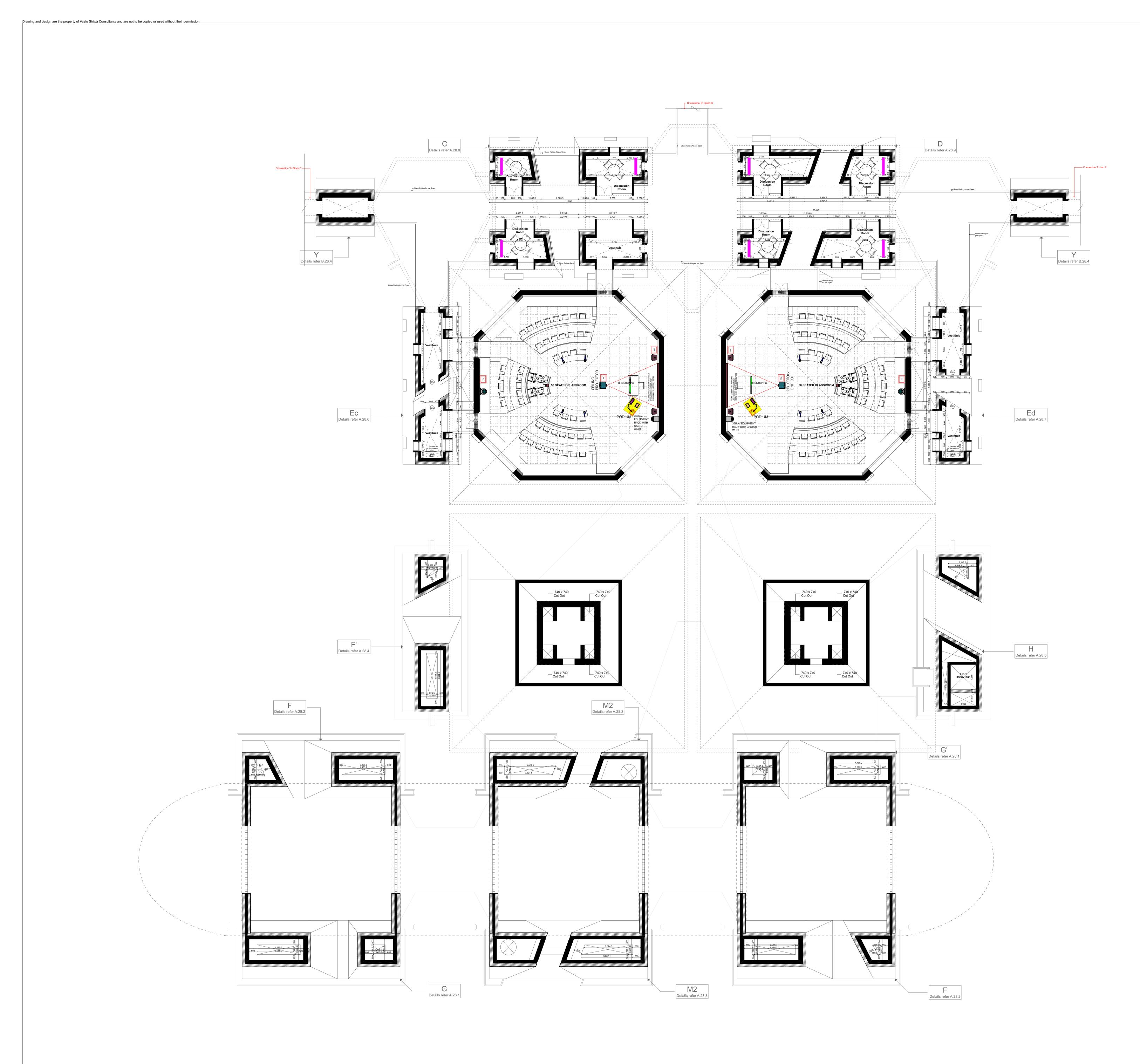
	 NOTES 1. ALL DIMENSIONS SHALL BE CHECKED AND CO-RELATED WITH THE STRUCTURAL DRAWINGS AND ANY AMBIGUITY SHALL BE IMMEDIATELY BROUGHT TO THE NOTICE OF THE ARCHITECT BEFORE COMMENCEMENT OF THE WORK. 2. ALL DIMENSIONS ARE IN MILLIMETERES UNLESS AND OTHERWISE SPECIFIED 3. ALL LEVELS ARE FINISHED LEVELS. 4. ALL MARGINS, CLEARENCES ETC. REQUIRED AS PER BYE- LAWS SHOULD BE CHECKED AND PROVIDED BY THE CONTRACTOR AND ANY DESCRIPENCIES FOUND SHOULD BE IMMIDIATELY BROUGHT TO THE NOTICE OF ARCHITECT BEFORE COMMENCEMENT OF WORK.
KER-COLUMN TYPE (1XHDMI, 1XDP, 1XVGA+A)	
K MICROPHONE RESENTATION APEL & MICROPHONE	
T THROW PROJECTOR	
CAMERA ANEL DISPLAY FOR ANNOTATION	
ONTROL PANEL PLAY FOR PC ANDHELD MICROPHONE	
TRANSMITTER	
PLATE	
RECEIVER	
PEAKER-COLUMN TYPE	GOOD FOR CONSTRUCTION No. Date. Remarks.
IECK MICROPHONE	
SS HANDHELD MICROPHONE	Revisions
SS LAPEL MICROPHONE	Date Prints Issued to Date Prints Issued to
TOR	Distribution of Prints Key Plan
HORT THROW PROJECTOR	
CORDING CAMERA	
ERA " LED DISPLAY	
" LED DISPLAY	
AIRMAN UNIT GITAL AUDIO CONFERENCING	 Structural Consultants Vinod Shah Consulting Engineers Pvt. Ltd Services Consultants
CUMENT CAMERA	Pankaj Dharkar Associates O Landscape Consultants Earthscape Consultancy Pvt Ltd
LL MOUNT SPEAKER	Road and Pathways Consultants Arhmm Infra Consultants LLP
RELESS PRESENTATION	Project
TOUCH PANEL DISPLAY R ANNOTATION	NALANDA UNIVERSITY Rajgir, Bihar
RELESS CONTROL PANEL	Title
DJECTION SCREEN	Dining Hall First Floor Plan_AV Layout
LED DISPLAY FOR PC	Dealt : Vikas Drawing No.
LED DISPLAY	Dealt Vikas Drawing No. Checked Piyas NUC(1)-DIN- A.02.2 Scale 1:100
LEGATE UNIT GITAL AUDIO CONFERENCING	Date : 15/02/21
	 VASIU SHILPA CONSULIANIS Architects I Planners I Urban Designers 'Sangath', Thaltej Road, Ahmedabad - 380054 Phone: 079 - 27454537 Fax: 079 - 27452000 www.sangath.org e-mail: vsc@sangath.org

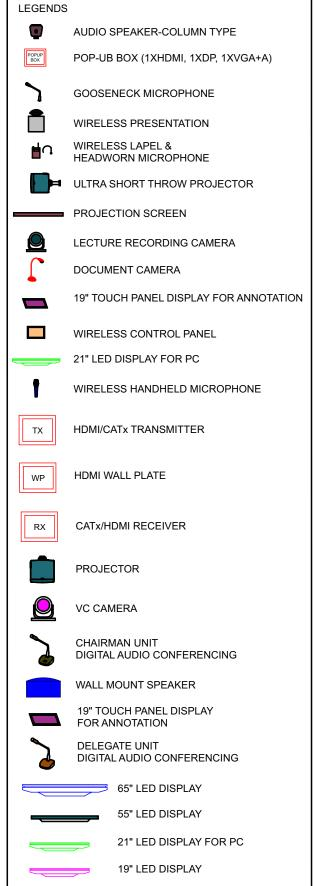
LEGENDS AUDIO SPEAKER-COLUMN TYPE POP-UB BOX (1XHDMI, 1XDP, 1XVGA+A) GOOSENECK MICROPHONE R WIRELESS PRESENTATION WIRELESS LAPEL & HEADWORN MICROPHONE ULTRA SHORT THROW PROJECTOR PROJECTION SCREEN LECTURE RECORDING CAMERA DOCUMENT CAMERA 19" TOUCH PANEL DISPLAY FOR ANNOTATION WIRELESS CONTROL PANEL 21" LED DISPLAY FOR PC WIRELESS HANDHELD MICROPHONE TX HDMI/CATx TRANSMITTER WP HDMI WALL PLATE RX CATx/HDMI RECEIVER PROJECTOR VC CAMERA CHAIRMAN UNIT DIGITAL AUDIO CONFERENCING WALL MOUNT SPEAKER 19" TOUCH PANEL DISPLAY FOR ANNOTATION DELEGATE UNIT DIGITAL AUDIO CONFERENCING 65" LED DISPLAY 55" LED DISPLAY 21" LED DISPLAY FOR PC 19" LED DISPLAY Video Conference (VC)

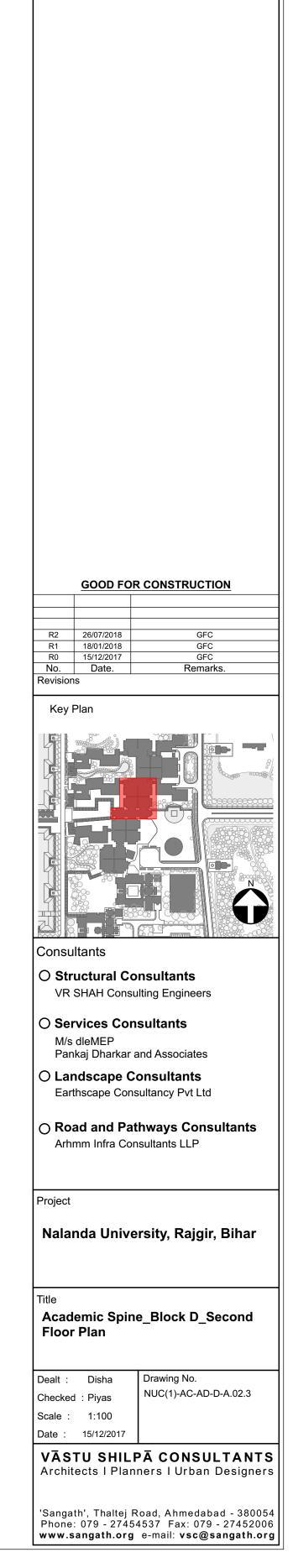
Drawing and design are the property of Vastu Shilpa Consultants and are not to be copied or used without their permission.











PROJECTION SCREEN LECTURE RECORDING CAMERA

ULTRA SHORT THROW PROJECTOR

WIRELESS LAPEL & HEADWORN MICROPHONE

WIRELESS PRESENTATION

GOOSENECK MICROPHONE

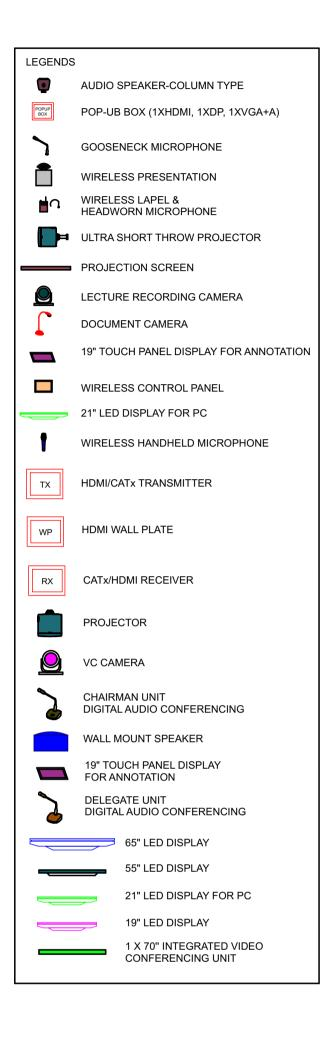
POP-UB BOX (1XHDMI, 1XDP, 1XVGA+A)

AUDIO SPEAKER-COLUMN TYPE

1. ALL DIMENSIONS SHALL BE CHECKED AND CO-RELATED WITH THE STRUCTURAL DRAWINGS AND ANY AMBIGUITY SHALL BE IMMEDIATELY BROUGHT TO THE NOTICE OF THE ARCHITECT BEFORE COMMENCEMENT OF THE WORK. 2. ALL DIMENSIONS ARE IN MILLIMETERS UNLESS AND OTHERWISE SPECIFIED 3. ALL MARGINS, CLEARENCES ETC. REQUIRED AS PER BYE-LAWS SHOULD BE CHECKED AND PROVIDED BY THE CONTRACTOR AND ANY DESCRIPENCIES FOUND SHOULD BE IMMIDIATELY BROUGHT TO THE NOTICE OF ARCHITECT BEFORE COMMENCEMENT OF WORK.

NOTES

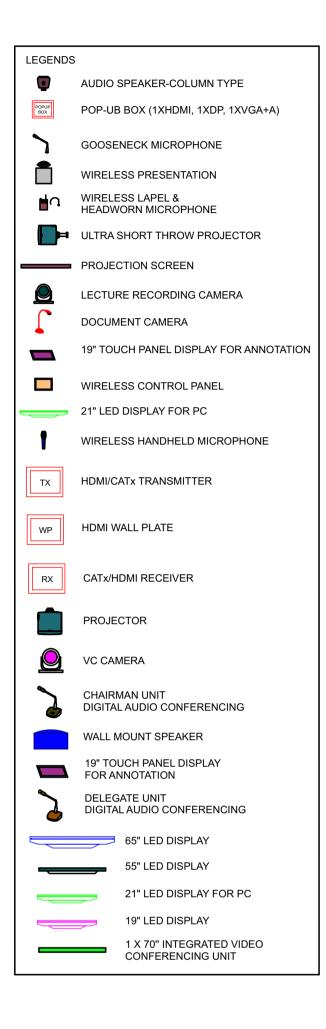
Consider IvI +102.17 as +0.00

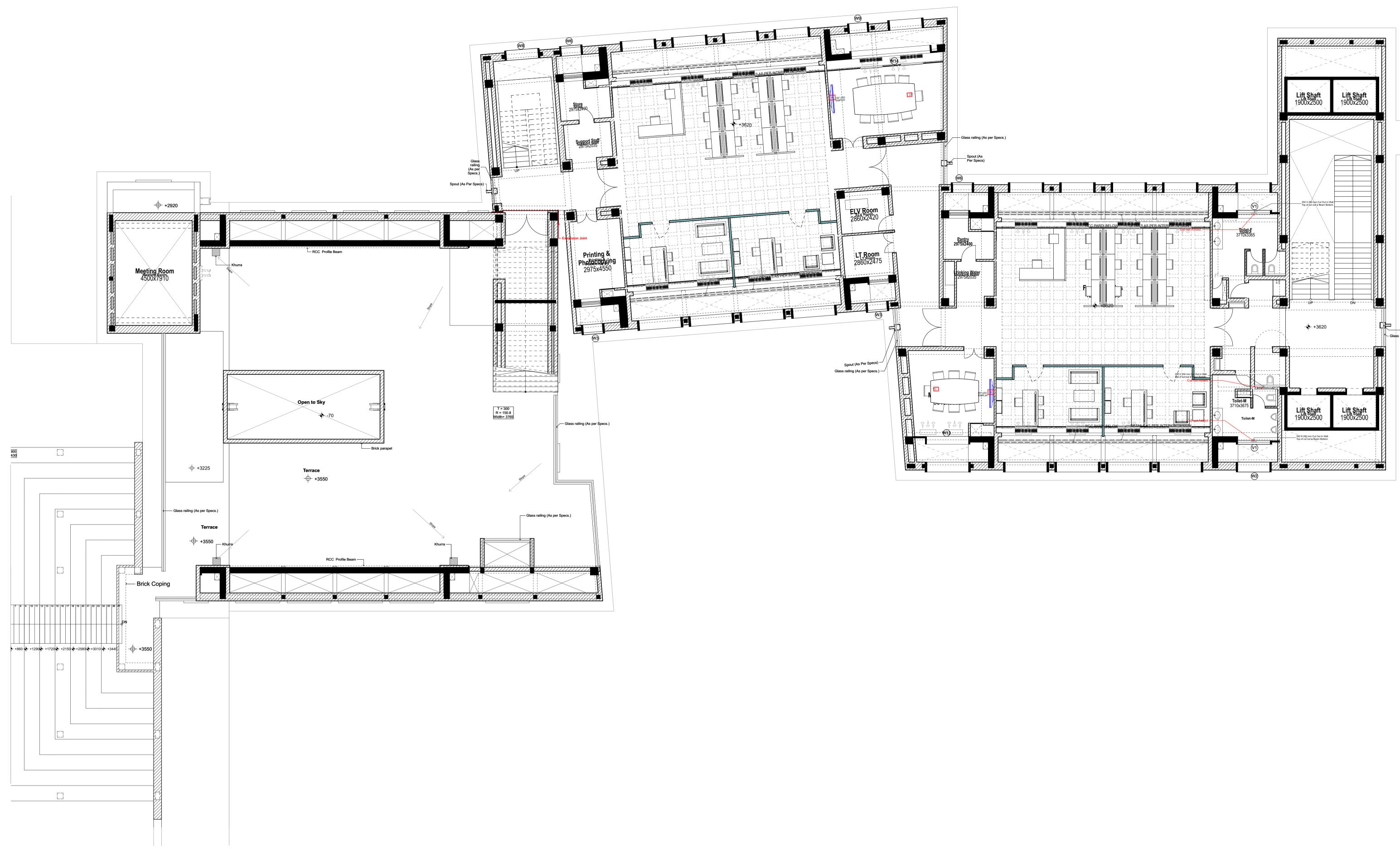




1. VE BE AR 2. OT	RIFIED O IMMEDIA CHITECT ALL DIME HERWISE	N SITI TELY BEFC ENSIC SPE	E AND ANY DIS BROUGHT TO DRE THE COM	IONS SHALL BE CHECKED AND SCREPANCY FOUND SHOULD THE NOTICE OF THE MENCEMENT OF THE WORK. LLIMETERS UNLESS AND LEVELS.	
WI BE	TH THE S	ERVIO	CES DRAWING BROUGHT TO	BE CHECKED AND CO-RELATED IS AND ANY AMBIGUITY SHALL THE NOTICE OF THE MENCEMENT OF THE WORK.	
IMI 1. TE 2. SIT	PORTANT WINDOW NDER SKIRTING E CONDI	NOT / WP1 G OF A TION.	ES & JUNCTION	MENCEMENT OF THE WORK. J2 IS NOT A PART OF INTERIOR IS TO BE MATCHED AS PER TO BE MATCHED AS PER SITE	
	<u> </u>				
-	Date /isions tribution		Issued to	Remarks.	
Ke	y Plan			$\mathbf{\hat{k}}$	
Co	nsulta	ints			
۰ ۱	 Structural Consultants VINOD SHAH Consulting Engineers Pvt. Ltd. 				
-	Engine			anto	
	Engine Servic - Panka	:es aj Dh	Consult harkar and	ants Associates	
- 	Engined Servic - Panka - M/s dl Lands	i Dh e M caj	Consult harkar and	Associates u ltants	
- 	Engine Servic - Panka - M/s dl Lands Earthsc	i Dh e M caj	Consult harkar and EP be Consu	Associates u ltants	
- I Pro	Enginer Servic - Panka - M/s dl Lands Earthsc	aj Dh e M caj	Consult harkar and EP oe Consu Consultar	Associates u ltants	
Pro N	Engine Servic - Panka - M/s dl Lands Earthsc iject ALAN e CADE	ig DF e M cap ape	Consult narkar and EP oe Consu Consultar	Associates ultants Icy Pvt Ltd RSITY, RAJGIR ING BLOCK - C	
Pro N Title G Dea Sca	Enginer Servic - Panka - M/s dl Lands Earthsc iject ALAN e CADE rounc	Ses aj Dh e Mi cape cape JDA MIC I Flo Vany Rite As s	Consultanerkar and EP oe Consultar Consultar A UNIVE	Associates ultants Icy Pvt Ltd RSITY, RAJGIR ING BLOCK - C	
Pro N Title G Dea Sca Dat	Engined Servic - Panka - M/s dl Lands Earthsc iject ALAN e CADE rounc alt : ecked : ale : e : VĀST	Ses aj Dh e Mi cape ape JDA MIC I Flo Vany Rite As s 17/C U S cts	Consultaners and EP pe Consultaners Consultaners Consultaners CONSULTANERS CONSULTANERS CONSULTANE	Associates ultants hoy Pvt Ltd RSITY, RAJGIR ING BLOCK - C _ayout Drawing No.	

www.sangath.org e-mail: vsc@sangath.org





NOTES

1. ALL THE INTERNAL DIMENSIONS SHALL BE CHECKED AND VERIFIED ON SITE AND ANY DISCREPANCY FOUND SHOULD BE IMMEDIATELY BROUGHT TO THE NOTICE OF THE ARCHITECT BEFORE THE COMMENCEMENT OF THE WORK.

2. ALL DIMENSIONS ARE IN MILLIMETERS UNLESS AND OTHERWISE SPECIFIED.

3. ALL LEVELS ARE FINISHED LEVELS.

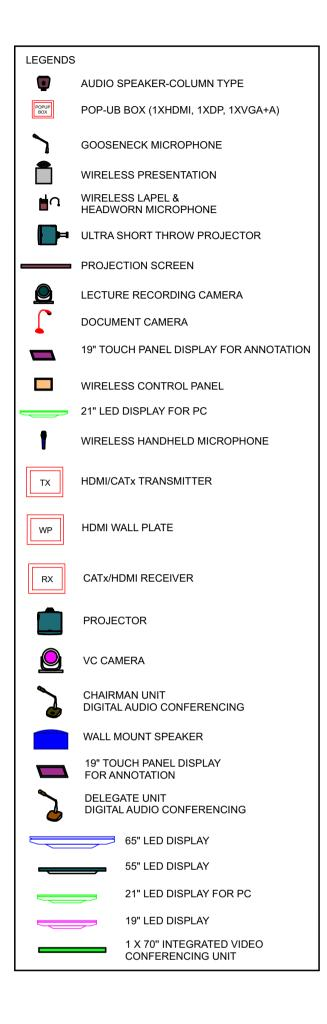
4. ALL THE DRAWINGS SHALL BE CHECKED AND CO-RELATED WITH THE SERVICES DRAWINGS AND ANY AMBIGUITY SHALL BE IMMEDIATELY BROUGHT TO THE NOTICE OF THE ARCHITECT BEFORE THE COMMENCEMENT OF THE WORK.

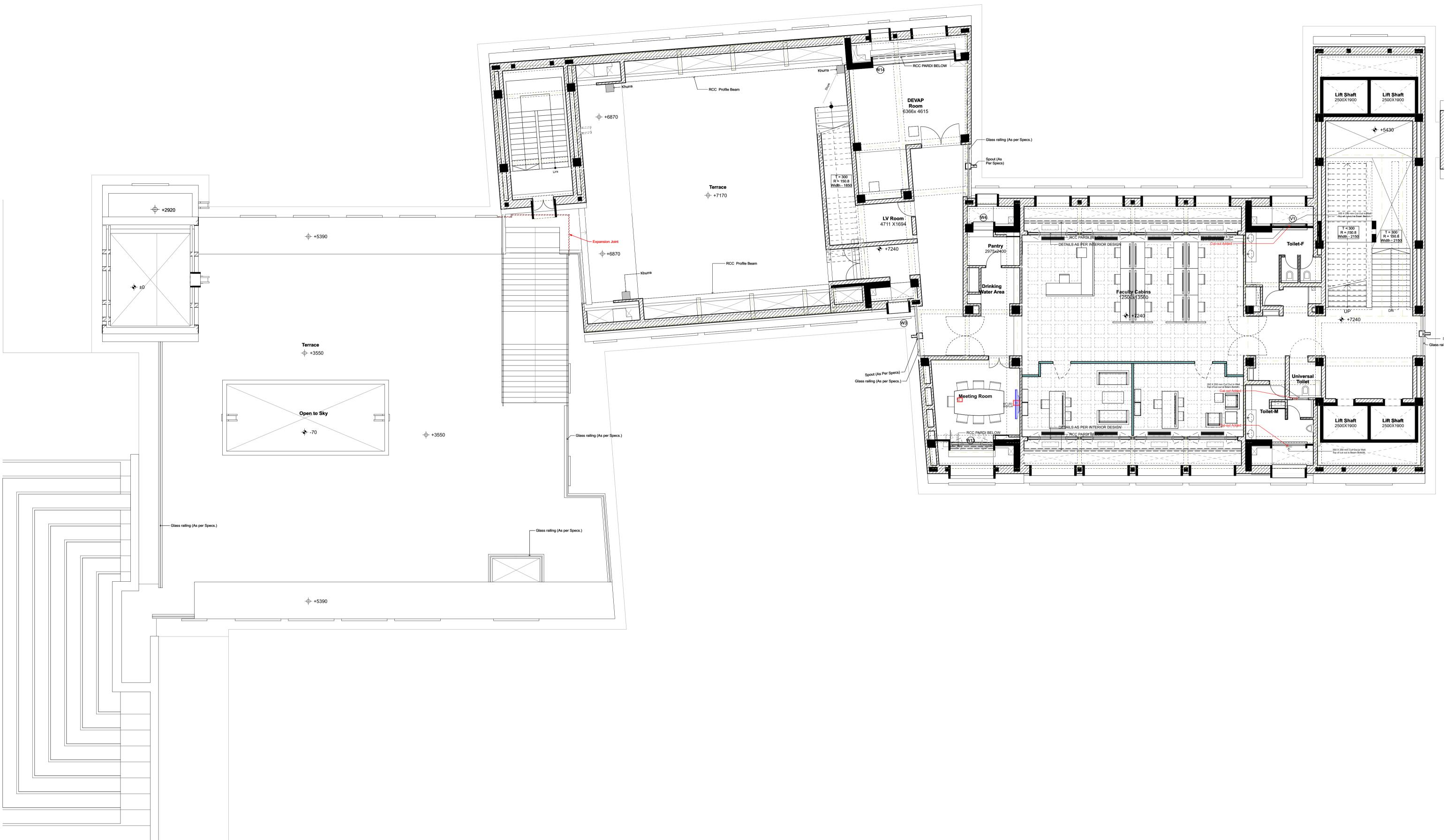
IMPORTANT NOTES

1. WINDOW WP1 & JUNCTION J2 IS NOT A PART OF INTERIOR TENDER

 2. SKIRTING OF ALL PARTITIONS TO BE MATCHED AS PER SITE CONDITION.
 3. LINTEL OF ALL PARTITIONS TO BE MATCHED AS PER SITE CONDITION.

No. Rev	Date. /isions	Issued to	Remarks.	
	tribution of P y Plan	Prints		
<u> </u>	nsultants	i		
00				
0;	Structura VINOD SHA	AH Consul		
	VINOD SH Engineers I Services - Pankaj Dł	AH Consul Pvt. Ltd. Consult narkar and	ting	
	VINOD SH Engineers I Services	AH Consul Pvt. Ltd. Consult narkar and EP	ting ants Associates	
	VINOD SH. Engineers I Services - Pankaj Dh - M/s dle M	AH Consul Pvt. Ltd. Consult narkar and EP pe Consu	ting ants Associates ultants	
	VINOD SH Engineers I Services - Pankaj Dł - M/s dle M Landsca	AH Consul Pvt. Ltd. Consult narkar and EP pe Consu	ting ants Associates ultants	
 ○ ○ ○ ○ I I Pro 	VINOD SH Engineers I Services - Pankaj Dh - M/s dle M Landsca Earthscape	AH Consul Pvt. Ltd. Darkar and EP pe Cons u Consultar	ting ants Associates ultants	
	VINOD SH Engineers I Services - Pankaj Dr - M/s dle M Landsca Earthscape ject ALANDA	AH Consul Pvt. Ltd. Consult narkar and EP pe Consultar CONSULT C BUILD	ting ants Associates ultants hcy Pvt Ltd RSITY, RAJGIR ING BLOCK - C	
	VINOD SH Engineers I Services - Pankaj Dh - M/s dle M Landsca Earthscape ject ALANDA	AH Consul Pvt. Ltd. Consult narkar and EP pe Consultar CONSULT C BUILD	ting ants Associates ultants hcy Pvt Ltd RSITY, RAJGIR ING BLOCK - C rout	
 Scale 	VINOD SH Engineers I Services - Pankaj Dh - M/s dle M Landsca Earthscape ject ALANDA - CADEMIC irst Floor alt : Van ecked : Ritu	AH Consul Pvt. Ltd. Consult pe Consultar Consultar A UNIVE	ting ants Associates ultants hcy Pvt Ltd RSITY, RAJGIR ING BLOCK - C	
 State 	VINOD SH Engineers I Services Pankaj Dr M/s dle M Landsca Earthscape ject ALANDA e CADEMIC irst Floor alt : Van ecked : Ritu le : As s e : 17/0	AH Consul Pvt. Ltd. Consult pe Consult Consultar A UNIVE C BUILD C BUILD C AV Lay ya esh Rathod shown 02/21	ting ants Associates ultants ncy Pvt Ltd RSITY, RAJGIR ING BLOCK - C rout Drawing No.	





NOTES

1. ALL THE INTERNAL DIMENSIONS SHALL BE CHECKED AND VERIFIED ON SITE AND ANY DISCREPANCY FOUND SHOULD BE IMMEDIATELY BROUGHT TO THE NOTICE OF THE ARCHITECT BEFORE THE COMMENCEMENT OF THE WORK.

2. ALL DIMENSIONS ARE IN MILLIMETERS UNLESS AND OTHERWISE SPECIFIED.


3. ALL LEVELS ARE FINISHED LEVELS.

4. ALL THE DRAWINGS SHALL BE CHECKED AND CO-RELATED WITH THE SERVICES DRAWINGS AND ANY AMBIGUITY SHALL BE IMMEDIATELY BROUGHT TO THE NOTICE OF THE ARCHITECT BEFORE THE COMMENCEMENT OF THE WORK.

IMPORTANT NOTES

1. WINDOW WP1 & JUNCTION J2 IS NOT A PART OF INTERIOR

2. SKIRTING OF ALL PARTITIONS TO BE MATCHED AS PER SITE CONDITION. 3. LINTEL OF ALL PARTITIONS TO BE MATCHED AS PER SITE CONDITION.



'Sangath', Thaltej Road, Ahmedabad - 380054 Phone: 079 - 27454537 Fax: 079 - 27452006 www.sangath.org e-mail: vsc@sangath.org

